



MEET the team

THE ANDWAY VISION

"to provide world class, effective and cost efficient solutions to the care home industry to help them improve care standards and profitability"



Andrew Ledgeway
MANAGING DIRECTOR



Luke Ledgeway CUSTOMER SERVICE



Russell Ledgeway

PURCHASING MANAGER



Joel Ellis
ACCOUNT MANAGER



Jay Ledgeway SALES MANAGER



Dominic Thompson
OPERATIONS MANAGER



Grace Harding

CUSTOMER SERVICE

ADVISOR



Phil Brown

BUSINESS DEVELOPMENT

Meet the full team online at andwayhealthcare.com/meettheteam







BEDROOM FURNITURE

The bedroom is the feature room for your resident and their family. We offer a range to suit both your care needs and style choices.

All of our bedroom furniture is created and assembled in the UK by a team of quality craftsmen so you can be assured you are getting the best products in the Care Sector, giving your care home the edge.

Your bedroom furniture should complement and enhance the bedroom design and our ranges of furniture do just that. We offer great quality, easy to maintain, highly practical furniture that is simple to clean and available in a wide range of colour finishes and styles.





VIRGO RANGE

Our most popular range, built to last, and offers great value for money.

This special offer combination set includes a double wardrobe, 3 drawer chest and a 3 drawer bedside unit.

Please see pages 12 & 13 for variations if needed. Please ring for an individual quotation on all variations.

FEATURES:

- Manufactured in the UK
- 10 Colourways
- Delivered Assembled on Castors
- Durable Construction
- 5 Year Warranty
- Delivery in 7-10 Working Days
- Lockable Bedside Drawers



AND246 3 DRAWER BEDSIDE H:760MM W:420MM D:410MM



AND247 3 DRAWER CHEST H:760MM W:780MM D:410MM

AND249

VIRGO BEDROOM SET

1-4 SETS £299 5-9 SETS £289 10+ POA



AND243
DOUBLE DOOR WARDROBE
H:1700MM W:780MM D:550MM

COLOURS AVAILABLE





andvay VIRGO RANGE





ANTLIA RANGE

The Antlia range features elegant rounded corners and a contemporary look.

This special offer comprises a double wardrobe, a 3 drawer chest and a 3 drawer bedside unit.

Please see pages 12 & 13 for variations if needed. Please ring for an individual quotation on all variations.

FEATURES:

- Manufactured in the UK
- 10 Colourways
- Delivered Assembled on Castors
- Durable Construction
- 5 Year Warranty
- Delivery in 7-10 Working Days
- **PLUS** Rounded Corners + Contemporary Finish



AND245
3 DRAWER LOCKABLE BEDSIDE
H:780MM W:420MM D:420MM



AND445
3 DRAWER CHEST
H:780MM W:780MM D:420MM

AND618 ANTLIA BEDROOM SET

1-4 SETS £329 5-9 SETS £309 10+ POA



AND315 DOUBLE DOOR WARDROBE H:1900MM W:780MM D:560MM

COLOURS AVAILABLE





andvay ANTLIA RANGE





AURIGA RANGE

When you are wanting to create statement bedroom environments, our Auriga luxury range features classic and stylish design.

This special offer set comprises a double wardrobe, 3 drawer chest and a 3 drawer bedside unit

Please see pages 12 & 13 for variations if needed. Please ring for an individual quotation on all variations.

FEATURES:

- Manufactured in the UK
- 10 Colourways
- Delivered Assembled on Castors
- Durable Construction
- 5 Year Warranty
- Delivery in 7-10 Working Days





AND385
3 DRAWER CHEST
H:780MM W:600MM D:420MM

AND620 AURIGA BEDROOM SET

1 - 4 SETS £425 5 - 9 SETS £409 10+ POA



AND325 DOUBLE DOOR WARDROBE H:1900MM W:780MM D:560MM

COLOURS AVAILABLE





andvay AURIGA RANGE





CONTOUR DEMENTIA RANGE

The most recent addition to our bedroom furniture offering is the Contour Dementia range.

With rapidly growing demand, the Contour set is an effective solution for Care Homes looking after residents living with dementia.

The Contour features rounded corners for safety and easy-opening drawers and doors, which are handle-free giving the residents a view of what is inside.

AND504 3 DRAWER BEDSIDE H:780MM W:420MM D:420MM



AND503 3 DRAWER CHEST H:780MM W:780MM D:420MM

AND619 CONTOUR BEDROOM SET

1-4 SETS £409 5-9 SETS £399 10+ POA



AND500 DOUBLE DOOR WARDROBE H:1900MM W:780MM D:560MM

COLOURS AVAILABLE





andvay CONTOUR DEMENTIA RANGE



 a

Or get in touch via email sales@andwayhealthcare.org.uk



FURNITURE VARIATIONS

Although our special offer sets are great value for money, you may wish to choose different combinations. We offer a wide range of different sizes, drawer combinations, furniture pieces, storage options and accessories, so you can create the perfect environment for your residents.





FURNITURE VARIATIONS

We offer a wide variety of size alternatives and variations to suit your available space, usage and budget.



Please call the sales team for prices and delivery lead times.



PROFILING BEDS

Whatever your requirement, our range of profile beds will both meet and exceed your expectations. They will not only assist with patient needs and comfort but will also support staff in their care-giving and reduce the likelihood of accident and injury.

Total precision and cutting edge technology has been invested in the design, manufacturing and operation of our flagship beds delivering an end product that are unique in the market and will ensure your bedrooms stand out for both your clients.

Our own Flagship range includes the Electra, Centauri, Agena and Auva which fulfils all your care needs including low and Bariatric beds.





ELECTRA PROFILING BED

The popular Andway Electra bed combines fantastic funtionality and design and is our most popular Profile Bed. The Electra is a certified low bed with aluminium (wood effect) siderails.

This bed can be found in both Nursing and Residential Care Homes.

The Electra is a cost-effective profile bed, fully electrically operated and can be lowered down to as low as 26cm from the floor.

FEATURES:

- Manufactured in the UK
- 4 Braked Castors
- Delivered Assembled on castors
- Simple Handset Controls
- Durable Construction
- 1 Year Warranty
- Available for Next Day Delivery
- CE Marked

ASSISTS WITH:

Patient Independence

Lifting and Handling
Pressure Sore Reduction

17059
ELECTRA PROFILING
BED - STD/LOW
£495 + VAT EACH

Please ring for an individual quotation if buying multiple beds

Wide range of pressure care mattresses available



CENTAURI LOW PROFILING BED

WITHOUT RAILS

The Centauri drops to just 18cm to the floor which almost eliminates any injury resulting from falling out of bed during the night. Being this low to the floor also removes the need for siderails.

FEATURES:

- Light Oak Colour (Shown in Cherry)
- Trendelburg function
- Four Profiling Sections
- Metal Mesh Base
- 4 Braked Castors
- 1 Year Warranty



Wide range of pressure care mattresses available





AGENA PROFILING BED

The Agena Profile Bed fulfils all your varying size needs, from extra width requirements up to bariatric care needs

FEATURES:

- Light Oak Colour
- Trendelenburg function
- 4 Section Profiling
- Metal Mesh Base
- Height Range: 27 68cm
- Safe Working Load: 318Kg
- 1 Year Warranty
- Strengthened Mattress Platform





ACCENT PROFILING BED

The Accent Profile Bed offers the best of both worlds - all the nursing functionality you need at a budget price.

17069 ACCENT PROFILING BED £449 + VAT EACH

Please ring for an individual quotation if buying multiple beds

FEATURES:

- Beech Colour
- 4 Section Profiling
- Metal Mesh Base
- Height Range: 40-80cm
- Safe Working Load: 180Kg
- 4 Braked Castors
- 1 year warranty

Wide range of pressure care mattresses available







AUVA ULTRA LOW

The Auva features an exceptional height range of just 7cm – 64cm. This greatly reduces the risk of injury whilst increases the level of confidence and security of the resident when in bed.

FEATURES:

- Full Nursing Height
- Fully Profiling
- Height Range: 7 64cm
- Safe Working Load: 180Kg
- Pressure Area Care
- No Trailing Wires
- Removes Risks Associated with Bedrails
- Reduces User Agitation
- 1 year Warranty





DIVAN STYLE BEDS

Our high quality Divan style beds are a popular option when a nursing bed is not required.

FEATURES:

- PVC Wipe Clean Coating
- 75, 90, 120 and 135cm Widths Available
- 4 Wooden Legs, 2 with Castors
- Tear and Pull Resistant Material
- Hypo-allergenic and Anti-bacterial Material

WDSS
PVC DIVAN BED &
MATTRESS SET
SPECIAL OFFER
£115 + VAT EACH

WDMS
PVC DIVAN BED
MATTRESS
£65 + VAT EACH

WDBS
PVC DIVAN BED BASE
£65 + VAT EACH





andway

DIVAN STYLE BEDS / OVERBED TABLES

OVERBED TABLES

Overbed tables are a necessity for those that spend lengthy periods in bed. Ideal for eating meals and resting possessions to enable them to be within easy reach.

24014
ANDWAY OVERBED
TABLE WITH
CASTORS
£25 + VAT EACH

The Andway Adjustable Overbed table is a great value low cost table. The height and tilt can be adjusted to suit the bed height and requirements of the patient. The four swivel castors make it easy to move, for safety reasons two of them are fitted with foot brakes for stability.



751 AND 751C SPLIT LEG OVERBED TABLE

£35 + VAT EACH WITH CASTORS £38 + VAT EACH This Overbed table is manufactured from chrome plated and powdered steel. The angle and height can be adjusted. The table itself has a laminated teak effect tray with a raised edge to prevent items from falling off. Table 751 C has swivel castors.

The split leg Overbed table is available in two styles, with or without castors.



3012 EASI-RISER OVERBED TABLE £210 + VAT EACH This classic over bed table is easy to move and adjust. Height adjustable from 720 – 1100mm to accommodate different heights of beds and patient positions.

The anti-trapping safety feature allows the overbed table to rise automatically if it comes into contact with the patient. Attractive fire retardant oak laminated finish with raised upstand for durability and hygiene.





LOUNGE FURNITURE

The Lounge is a focal point in your care home. We can help you create a warm and homely communal area, whatever your desired style, décor and care needs.





LOUNGE FURNITURE

Please call our sales team to discuss your seating needs including sizes, fabrics, user-benefits and styling

AND600 **ONTARIO KING CHAIR**



AND602 CORDOBA CHAIR





AND604 GRANADA WING CHAIR



YOR02 **YORK WING CHAIR 2 SEATER** £245 + VAT EACH



AND089



AND114 **ONTARIO KING HIGH BACK CHAIR**



AND023 **KENSINGTON OUEEN ANNE CHAIR** £195 + VAT EACH



JUBILEE CHAIR

AND105



AND605 MODENA CHAIR



AND024 KENSINGTON **2 SEATER SETTEE** £315 + VAT EACH



YORK WING CHAIR

£149 + VAT EACH

YOR03







Prices Shown are for X Range Fabrics Only - See Page 34 The Manhattan Range





LOUNGE FURNITURE

COFFEE TABLES

Coffee tables and occasional tables complement a lounge environment. We offer a wide range, of which a few are shown here.

Please contact us to discuss your home's requirements

AND238

400mm £89 500mm £95 600mm £99 PRICES + VAT

Available square or round







FOOT STOOLS



MF01 QUEEN ANNE FOOTSTOOL FROM £69 + VAT EACH



MF01 YORK FOOTSTOOL FROM £62 + VAT EACH





DINING ROOM FURNITURE

The dining area is a fine balance between comfort, style and hygiene. Our range of dining furniture is designed to offer you choice of both design and budget





DINING ROOM FURNITURE

Our range of dining furniture is designed with the care home in mind. We have a large range to choose from, including colours, fabrics, styles and finishes. We offer both full sets and individual items.

We understand that dining room furniture needs to be comfortable yet effortlessly easy to keep clean and scratch free. These hygienic tables and chairs are sturdy and supportive and offer the ideal solution for communal dining areas.

Full range of crockery, condiments, napkins, serving equipment and disposable adult clothing protectors available.





ANDOOS
APOLLO DINING SET
£445+ VAT EACH
Square table also available

AND477
SEVILLE DINING SET
£599+ VAT EACH
Square table also available





DINING ROOM FURNITURE

A comprehensive range of chairs are available to meet your requirements including chairs with skis for additional stability. All chairs can be furnished in a wipe clean hygienic vinyl material, please see pages 34 and 35 for choices.



Please call our sales team for help in choosing chairs and tables for your dining room.





Seating is a critical area in any care home

Developed for all ages and abilities, our extensive collection of chairs combines postural support and pressure relief with superb comfort. We believe there is a seat for everyone.





FLORIEN II

The Florien II is a dynamic mobile seating system designed to promote greater independence and correct posture. The Florien II provides an advanced comfortable seating position and is designed to suit the needs of the resident.

FEATURES:

- Ergonomically Molded Backrest
- Removable Arms
- Allows for Easy Hoisting and Lateral Transfers
- Suitable for Nursing and Residential Homes
- Tilt in Space Mechanism
- Legrest Elevation Facility
- 435, 460, 485, and 510mm Seat Length Options
- Integral Head Support
- Ergonomically Positioned Push Handle
- 3 Pressure Relieving Seat Options



NG00 FLORIEN II

FLORIEN II CHAIR		
Overall Height	1330mm	
Overall length	900/1400mm excl footrest	
Back Height	830mm	
Seat Width	400/450/500	
Seat Height	550mm	
Seat Depth	435/460/485mm	
Arm Height	280mm	





THE STIRLING

The Stirling's unique seat and back angle is combined with lateral supports to ensure correct posture and positioning for the user. Ideal for the frail and elderly who are unable to support their own weight.

FEATURES:

- Suitable for Care Homes and Domestic Environments
- For those with Physical and Learning Disabilities
- Elegant and Simple Design
- Built in Head Support
- Pressure Relieving Seat options Available
- Accessories available Including Head Supports, Sliding Footrests, Legrests, Fleecy Liners, Laminated Trays Wedges and Cushions, Lap Belts and Pelvic Positioners



THE STIRLING		
Overall Width	685mm	
Overall Height	1004mm	
Overall Depth	532mm	
Back Height	930mm	
Seat Width	405mm	
Seat Height	1004mm	
Seat Depth	460mm	
Arm Height	613mm	
Weight Limit	102Kg/ 16	



KB021 STIRLING CHAIR POA





GE II CHAIR

The Specialist GE II Chair adds ultimate support and comfort for semi and non-ambulant users. Ideal for hospital, hospice, care home and domestic home use. The perfect solution for those that are at risk from pressure related problems and for those that are seated for lengthy periods. The seat length can be tailored to suit the occupant and the back and leg rests are fully adjustable.

FEATURES:

- Tilt-in-Space and Legrest Elevation
- Evidence-based Articulating, Supportive backrest
- Pressure Management
- Arcing Legrest Motion without compromising Footboard Positioning
- Adjustable Footboard Height and Angle
- Ability to Tailor Seat Length for Occupant
- Two Wheel Options:
- Rear 315mm Large Wheel Version with Brake Bar (400/450 seat widths only)

- 100mm wheels, Braked at Rear
- Modular Construction Enables easy Refurbishment
- Pressure Relieving Seat Options (integral)
- Intelli-Gel® Integral Seat Module
- Transflo Gel Seat Module
- Choice of Headrest
- Leg-Laterals
- Laminated Tray with Straps
- Headcap, Lap-Belts and Pelvic Positioners

GE II CHAIR				
Overall Width	800mm	760mm		
Overall Height	1300mm	1345mm		
Overall Depth	950mm/1120mm	960/1130mm		
Back Height	800mm	800mm		
Seat Width	400-450mm	400-450mm		
Seat Height	530mm	575mm		
Seat Depth	380-480mm	380480mm		
Arm Height	760mm	805mm		
Weight Limit	180kg/28 stone	180kg/28 stone		





RECEPTION & FAMILY ROOM FURNITURE

The first thing visitors see when coming into your Care Home is the reception area.

Communal reception areas welcome colourful modern furniture to add some energy. A full range of comfortable easy to move seating is available. You can choose the colours and fabric choices and we will ensure that they are easy to clean and care for to keep them in top condition.





RECEPTION & FAMILY ROOM FURNITURE



WIDE RANGE OF FABRIC CHOICES AVAILABLE



FABRICS AND VINYLS


Whether you need a chair replacement or are looking to furnish your care home from new, we will work with you to ensure that the fabrics and furniture are exactly what you need in your environment. We can work with you from architect's floor plans to help you design the perfect solution, or help you design and co-ordinate a refurbishment to give you exactly the look and feel you want to achieve.

CARE & LEISURE TEXTILES

THE MANHATTAN PLAINS RANGE



PANAZ COLLECTION







FABRICS AND VINYLS

ASHFORD CONTRACT

LAKELAND COLLECTION



Buttermere







Grassmere 1



Grassmere 7



Ambleside



Coniston 1



Langdale 1



ASHFORD CONTRACT

ORICCO COLLECTION



Copper



Damson



Eggshell






Midas



Rose



Sage





Turquoise




Wisteria

These fabrics represent a selection of some of the popular colours and patterns available, please enquire about specific fabric requirements. Chairs can be upholstered in more than one fabric for a two tone effect.



SOFT FURNISHINGS

CUSHIONS, CURTAINS AND PELMETS





Add those all important finishing touches finishing touches...

Call us to discuss your particular ideas, styles and requirements











CARE HOME ACCESSORIES

EVERYDAY CARE HOME LIVING ESSENTIALS





INSTALLATIONS AND INTERIOR FIT OUT SOLUTIONS

BED INSTALLATIONS

Once you have chosen the most suitable bed for your residents' needs, the Andway team can offer both delivery only and a deliver and installation service. Bed training and maintenance is also available for a wide range of beds for complete peace of mind.

FURNITURE ASSEMBLY AND INSTALLATIONS

If you do not have your own in-house maintenance teams we will be delighted to offer our assembly and installation service throughout the UK



REFURBISHMENT SERVICES

We know how just how important a refurb can be to the morale of your team but can also prove to be stressful and need a great deal of thought and planning.

Andway aim to take all the stress and hassle out of a refurb. We offer a full site survey service and will help with the choice of furniture and fittings and how each item will benefit both your team and residents alike.


We have a wide range of samples and examples and will work with you until you are completely happy with your choices and budgets.

SERVICE AND MAINTENANCE

Andway Healthcare have a dedicated servicing department committed to providing the highest levels of service to your care homes. We are trusted by some of the UK's largest care home groups with ensuring their equipment is repaired and maintained to industry standards

enabling them to focus on their core business of caring for the elderly and disabled.

All servicing is carried out to industry standards including LOLER inspections, our engineers are thoroughly background checked and fully qualified to carry out equipment servicing and repairs. The department offers a nationwide service for all brands and are able to repair on and off site as required.



Atlantis House, Manse Lane, Knaresborough HG5 8LF
Telephone 01423 331000 | Fax 01423 332440 | sales@andwayhealthcare.org.uk
www.andwayhealthcare.com